

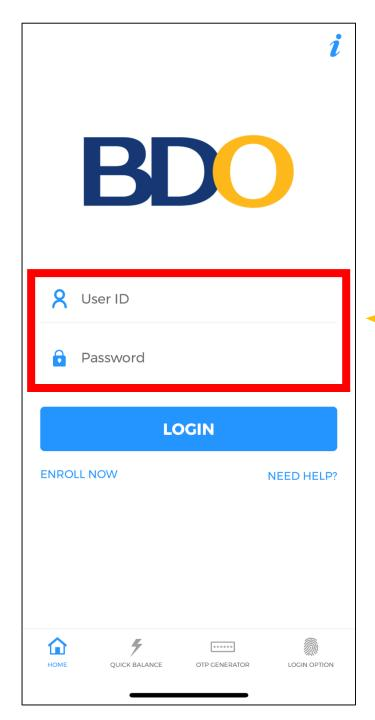
BDO Online App



Click one of the options below:

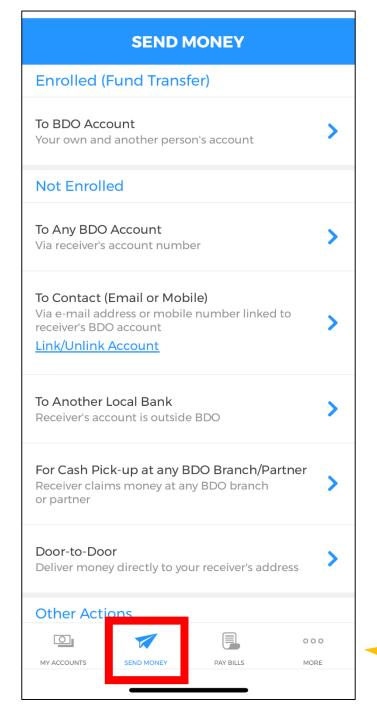
1. How to make a one-time investment

2. How to enroll a Philequity mutual fund account

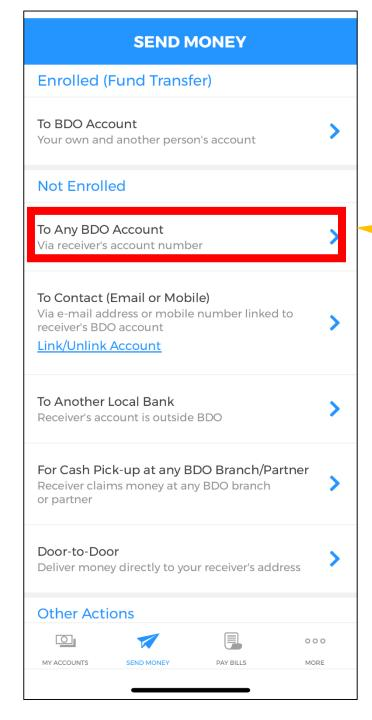


For making additional investments in the Philequity mutual funds thru the BDO Mobile App

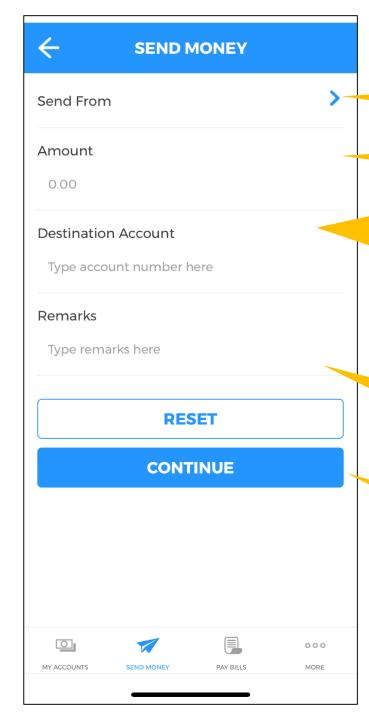
Login with your BDO credentials



Select Send Money



Select To Any BDO Account



Select your bank account

Input the amount to invest

Type in the mutual fund bank account number: Philequity Dividend Yield Fund: 00-343-0247-769 Philequity Dollar Income Fund: 10-343-0140-646

Philequity Fund: 00-343-0000-151

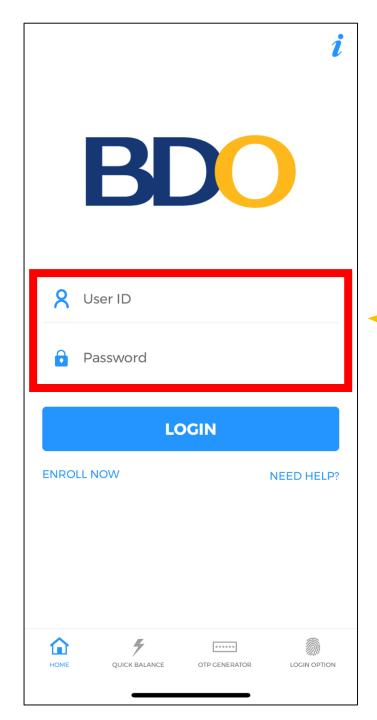
Philequity MSCI Ph Index Fund: 00-343-8031-545

Philequity Peso Bond Fund: 00-343-0152-121 Philequity PSE Index Fund: 00-343-0152-148

Input your:

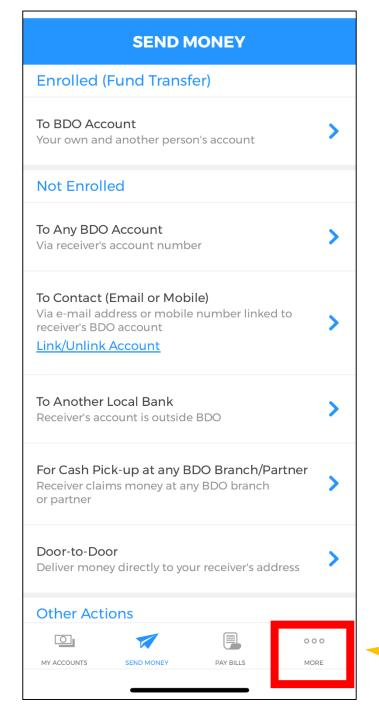
- 1) Philequity Account Number
- 2) Philequity Account Name

Tap Continue

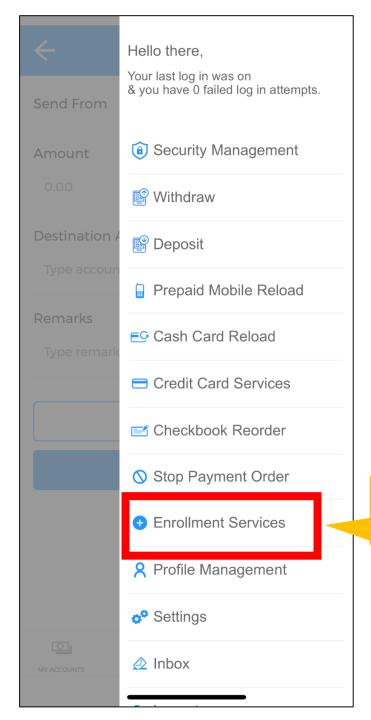


To enroll the Philequity mutual funds in the BDO Mobile App

Login with your BDO credentials



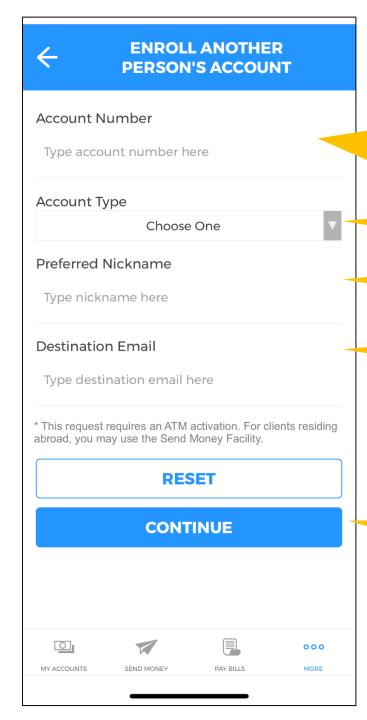
Select More



Select Enrollment Services

ENROLLMENT SERVICES Enroll Own Account Enroll Another Person's Account Enroll Company/Biller Enroll Prepaid Mobile Number Manage Enrollment View Enrollment Status 000 MY ACCOUNTS SEND MONEY PAY BILLS MORE

Select Enroll Another Person's Account



Type in the mutual fund bank account number: Philequity Dividend Yield Fund: 00-343-0247-769 Philequity Dollar Income Fund: 10-343-0140-646 Philequity Fund: 00-343-0000-151

Philequity MSCI Ph Index Fund: 00-343-8031-545 Philequity Peso Bond Fund: 00-343-0152-121 Philequity PSE Index Fund: 00-343-0152-148

Select Current

Type in a nickname for the Fund

Type in your email address

Tap continue